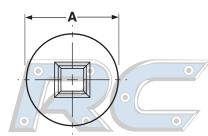
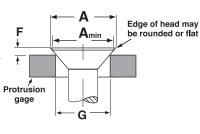
SELF- TAPPING SCREWS

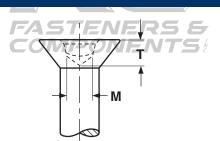
Square; Flat & Pan

0



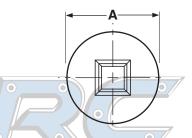
HEAD DIMENSIONS

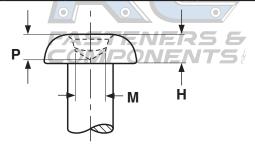




0

SQUARE RECESS FLAT HEADS ASME B18.6.3-2013											
Nominal Size or Basic Screw Diameter		A		Μ	F		G	ГРТОС			
		Head Diameter				Protrusion Above Gaging Diameter		Recess Penetration Gaging Depth		Driver Size	
		Max	Min	Ref	Max	Min		Max	Min		
4	.1120	.212	.191	.070	.032	.019	0.172	.038	.028	0	
6	.1380	.262	.238	.091	.036	.021	0.220	.055	.040	1S	
8	.1640	.312	.285	.112	.039	.023	0.267	.063	.048	2S	
10	.1900	.362	.333	.112	.042	.025	0.313	.075	.060	2R	
12	.2160	.412	.380	.133	.045	.027	0.362	.095	.080	3R	
14	.2420	.462	.427	.133	.050	.029	0.410	.095	.080	3R	
1/4	.2500	.477	.442	.133	.050	.029	0.424	.095	.080	3R	
5/16	.3125	.597	.556	.191	.057	.034	0.539	.100	.085	4R	
This type of recess has a square center opening, slightly tapered side walls and a conical bottom.											





SQUARE RECESS PAN HEADS FOR SELF-TAPPING SCREWS ASME B18.6.3-2013											
Nominal Size or Basic Screw Diameter		ONEN	TS /	ŀ	4	М		P			
		Head D	iameter	Head Height		Recess Across Flats	Driver Size	Penetrating Gauging Depth			
		Max	Min	Max	Min	Ref		Max	Min		
2	.0860	.167	.155	.062	.053	.050	00	.033	.028		
4	.1120	.219	.205	.080	.070	.070	0	.038	.028		
6	.1380	.270	.256	.097	.087	.091	1R	.065	.050		
8	.1640	.322	.306	.115	.105	.112	2R	.075	.060		
10	.1900	.373	.357	.133	.122	.112	2R	.075	.060		
12	.2160	.425	.407	.151	.139	.133	3R	.095	.080		
14	.2420	.476	.457	.169	.156	.133	3R	.095	.080		
1/4	.2500	.492	.473	.175	.162	.133	3R	.095	.085		
	This type of recess has a square center opening, slightly tapered side walls and a conical bottom.										