

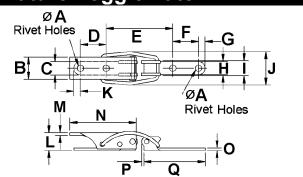
The DFCI TL-7800 Line of Toggle Latches offers the designer a wide choice of types to suit many applications, from simple containers, toolboxes, industrial canister type vacuum cleaner, insulation cladding, to sophisticated medical equipment. Toggle Latches have the advantage of being a quick release fastener, with the added benefit that they do not extend into the equipment being fastened.



7840-Z3Y & 7840-SS Miniature Toggle Latch

### 7840-Z3Y & 7840-SS Miniature Toggle Latch





The 7840-Z3Y & 7840-SS are a miniature Toggle Latch for use on a narrow banding or in limited space. It is suitable as a general-purpose, light duty latch.

Note: Toggle Latch and Strike must be ordered separately.

### **Dimensions:**

	(inch)	(mm)
Α	.130	3.30
В	.450	11.43
С	.275	6.99
D	.531	13.49
Е	1.438	36.53

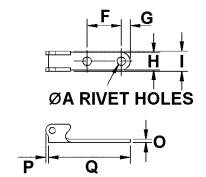
	(inch)	(mm)
F	.531	13.49
G	.137	3.48
Н	.275	6.99
I	.310	7.87

	(inch)	(mm)
J	.695	17.65
K	1.37	3.48
L	.365	9.27
M	.050	1.27
N	1.375	34.93

	(inch)	(mm)
0	.050	1.27
Р	.045	1.14
Q	1.270	32.26

# 7840-C1-Z3Y & 7840-C1-SS Strike





### **Specifications:**

Locked Tension: 30 lb.

Pull-Up Ability: .7 inches (17.78 mm)

**Material:** All parts cold rolled steel except stainless steel wire link.

Plated zinc with clear chromate finish.

Available in Stainless Steel. To specify stainless steel, change the finish suffix

from "-Z3Y" to "-SS". (E.g., 7840-SS and 7840-C1-SS)



The 788x series of Toggle Latches consists of

□ the 7880, □ the 7882,

□ the 7883 and □ the 7886

The 788x series offers a versatile range of medium size toggle latches built for rough outdoor use. Any combination of latch and wire link in the series may be specified, and with separately ordered strikes, a custom latch is readily available.

Latches and strikes are offered in yellow zinc plated steel or all stainless steel. Wire links and the optional secondary lock catch for the 788x are always stainless steel. Handles are riveted to their base and link ends are staked inside the handle.

Latches are ordered as an assembly including the wire link. Basic part numbers call out steel levers and bases, zinc plated with a yellow chromate finish. To specify an all stainless latch assembly, change the finish suffix on the part number from "-Z3Y" to "-SS" to the part number. E.g., 7886-7-SS.

### **Specifications**

7880	7882
Ultimate Strength: 700 lb.	Ultimate Strength: 700 lb.
Working Strength:	Working Strength:
<b>7880-1-xxx:</b> 300 lb.	<b>7882-1-xxx</b> : 300 lb
7880-7-xxx, 7880-41-xxx,	7882-7-xxx, 7882-41-xxx,
<b>7880-42-xxx:</b> 100 lb.	<b>7882-42-xxx</b> : 100 lb
Pull-up Ability: .6 in. (15.24 mm)	Pull-up Ability: .6 in. (15.24 mm)
7883	7886
Ultimate Strength: 220 lb.	Ultimate Strength: 220 lb.
Working Strength: 45 lb.	Working Strength: 45 lb.
Pull-up Ability: .2 in. (5.08 mm)	Pull-up Ability: .2 in. (5.08 mm)

Mounting holes: .156 in. (3.96 mm) diameter rivets or #6 round head screws.

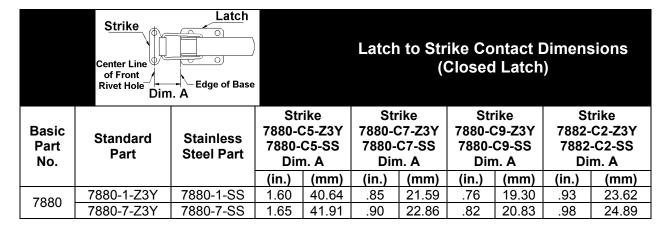
### Material:

Steel, zinc plated with yellow chromate finish, per ASTM-B-633, Type II, SC2, or all stainless steel 300 series. (Change the finish suffix from "-Z3Y to "-SS".)





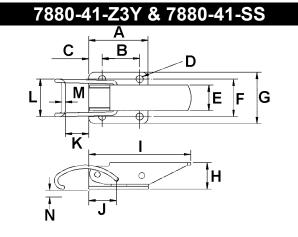
<sup>\*</sup> The 7880 is available with a secondary lock to prevent accidental opening of the latch. Insert the number "24" in front of the finish suffix. Example Shown: 7880-42**24**-Z3Y.



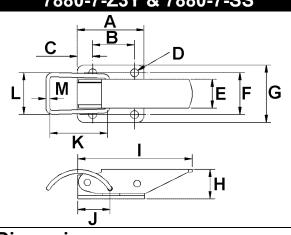
Latch to Link Contact Dimensions (Closed Latch)					
End	Basic Part Number	Standard Part	Stainless Steel Part	No Strike (Dim.	
OfEdge Of	Number	Fait	rait	(inch)	(mm)
Link _ Base	7880	7880-41-Z3Y	7880-41-SS	.57	14.48
Dim. B	7 000	7880-42-Z3Y	7880-42-SS	.71	18.03



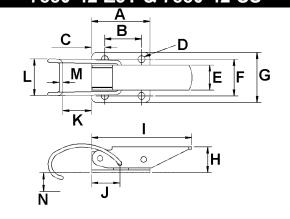
# 7880-1-Z3Y & 7880-1-SS C B C H H



7880-7-Z3Y & 7880-7-SS



### 7880-42-Z3Y & 7880-42-SS



### **Dimensions:**


	(inch)	(mm)
Α	1.375	34.93
В	.866	22.00
С	.315	9.53
D	.167	4.24
E	.63	16.00

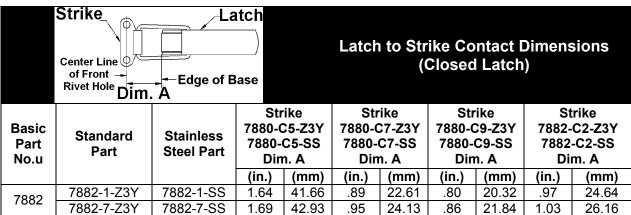
K (7880-1-xxx)	1.26	32.00	
K (7880-7-xxx)	1.26	32.00	
K (7880-41-xxx)	.57	14.48	
K (7880-42-xxx)	.71	18.03	

	(inch)	(mm)
F	.866	22.00
G	1.2	30.48
Н	.59	14.99
I	2.4	60.96
J	.71	18.03

L	L .87		
M	.08	2.03	
N (7880-41-xxx)	.000200	0.00 - 5.08	
N (7880-42-xxx)	.160360	4.06 - 9.14	



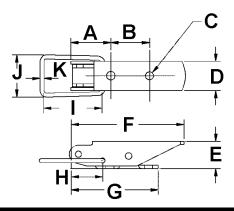




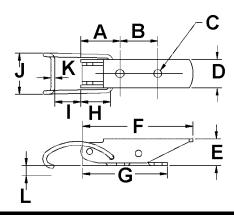
Latch to Link Contact Dimensions (Closed Latch)					
End	Basic Part Standard		Stainless Steel Part	No Strike Needed (Dim. B)	
Of Edge of	Nullibei	Fait	rait	(inch)	(mm)
Link B Base	7882	7882-41-Z3Y	7882-41-SS	.61	15.49
Dilli. B Date	7002	7882-42-Z3Y	7882-42-SS	.75	19.05



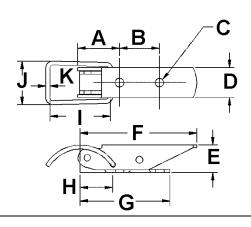
### 7882-1-Z3Y & 7882-1-SS



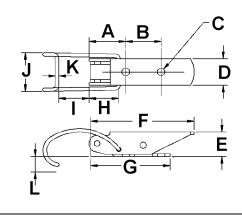
### 7882-41-Z3Y & 7882-41-SS



7882-7-Z3Y & 7882-7-SS



### 7882-42-Z3Y & 7882-42-SS




	(inch)	(mm)
Α	.787	19.99
В	.787	19.99
С	.167	4.24
D	.63	16.00
E	.54	13.72

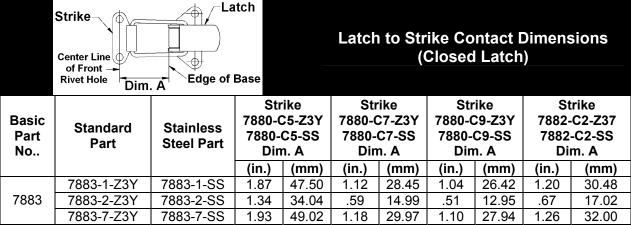
I (7882-1-xxx)	1.26	32.00
I (7882-7-xxx)	1.26	32.00
I (7882-41-xxx)	.61	15.49
I (7882-42-xxx)	.75	19.05

	(inch)	(mm)
F	2.4	60.96
G	1.7	43.18
Н	.67	17.02
J	.87	22.10
K	.08	2.03

L (7882-41-xxx)	.0020	0.00 - 5.08
L (7882-42-xxx)	.1636	4.06 - 9.14







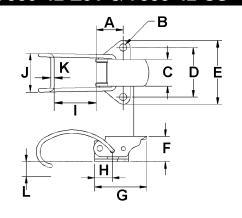
Latch to Link Contact Dimensions (Closed Latch)					
	Basic Part Number	Standard Part	Stainless Steel Part	No Strike (Dim.	
End of Edge of	Number		rait	(inch)	(mm)
Link Base	7883	7883-41-Z3Y	7883-41-SS	.85	21.59
Dilli. B	7003	7882-42-Z3Y	7883-42-SS	.98	24.89



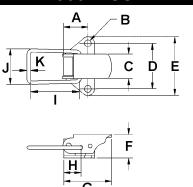
### 7883-41-Z3Y & 7883-41-SS

# A B C D E F H G

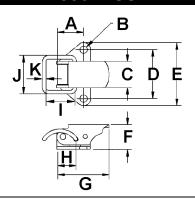
### 7883-42-Z3Y & 7883-42-SS



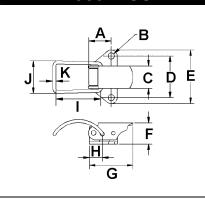
7883-1-Z3Y & 7883-1-SS



7883-2-Z3Y & 7883-2-SS



7883-7-Z3Y & 7883-7-SS




	(inch)	(mm)
Α	.590	14.99
В	.167	4.24
С	.60	15.24
D	1.1	27.94
E	1.4	35.56

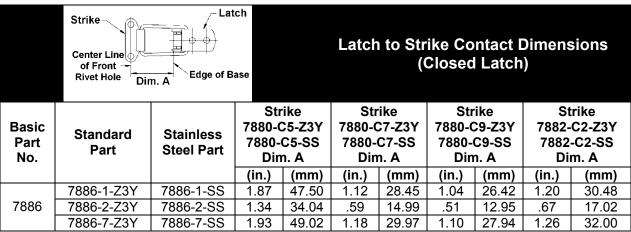
I (7883-1-xxx)	1.26	32.00
I (7883-2-xxx)	.69	17.53
I (7883-7-xxx)	1.26	32.00
I (7883-41-xxx)	.85	21.59
I (7883-42-xxx)	.98	24.89

	(inch)	(mm)
F	.53	13.46
G	1.18	29.97
Н	.43	10.92
J	.87	22.10
K	.08	2.03

L (7883-41-xxx)	.0020	0.00 - 5.08
L (7883-42-xxx)	.1636	4.06 – 9.14





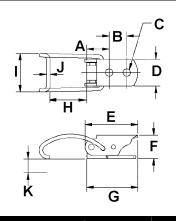


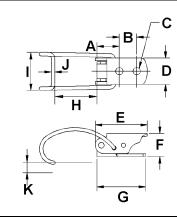
Latch to Link Contact Dimensions (Closed Latch)					
	Basic Part Number	Standard Part	Stainless Steel Part	No Strike (Dim.	
End of	Number	Fait	rait	(inch)	(mm)
Link — Edge of Dim. B Base	7886	7886-41-Z3Y	7886-41-SS	.85	21.59
Dinii B	7000	7886-42-Z3Y	7886-42-SS	.98	24.89



### 7886-41-Z3Y & 7886-41-SS

### 7886-42-Z3Y & 7886-42-SS

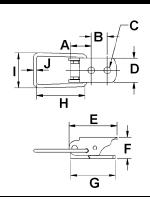


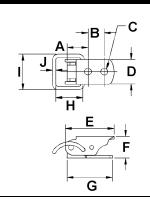


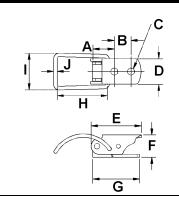
7886-1-Z3Y & 7886-1-SS

7886-2-Z3Y & 7886-2-SS

7886-7-Z3Y & 7886-7-SS







	(inch)	(mm)
Α	.510	12.95
В	.394	10.01
С	.167	4.24
D	.590	14.99
E	1.18	29.97

H (7886-1-xxx)	1.26	32.00
H (7886-2-xxx)	.69	17.53
H (7886-7-xxx)	1.26	32.00
H (7886-41-xxx)	.85	21.59
H (7886-42-xxx)	.98	24.89

	(inch)	(mm)
F	.53	13.46
G	1.10	27.94
I	.87	22.10
J	.08	2.03

K (7886-41-xxx)	.0020	0.00 - 5.08
K (7886-42-xxx)	.1636	4.06 - 9.14



### **Series 788x Strikes**

Any 788x series strike may be used with any latch. Strikes are steel and zinc plated with yellow chromate finish. Stainless Steel strikes are available on special order. (Change the finish suffix from "-Z3Y" to "-SS" on the strike part number.)

